### The next slide is at B-sound of

# Bismillah

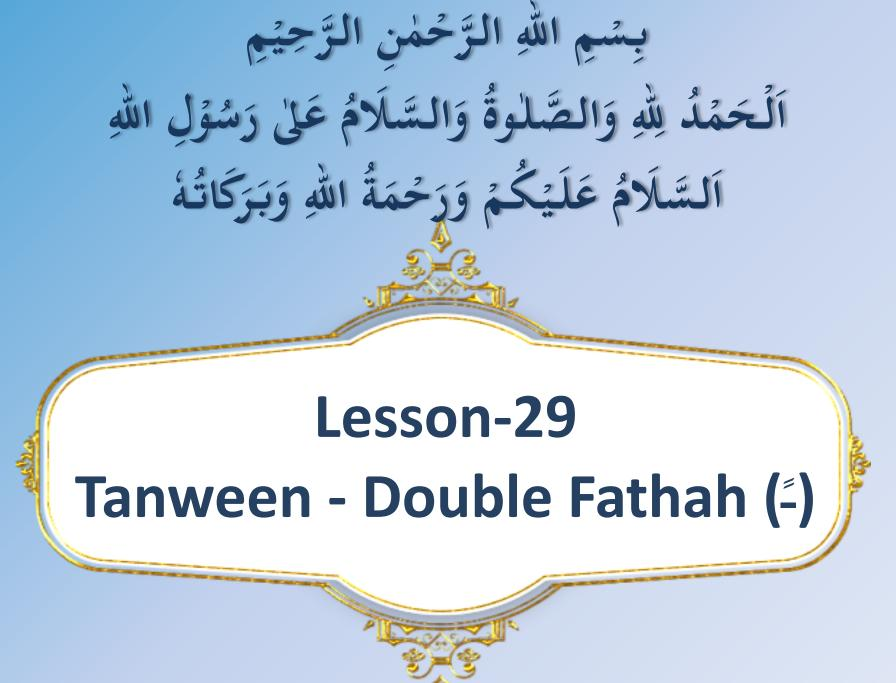




# Read Al-Quran The Easy Way

#### By Dr. Abdulazeez Abdulraheem

www.understandquran.com info@understandquran.com



## Relax & Smile!

Take a deep breath



You are the best! Why? The Prophet pbuh said so! You learn best and remember more when you feel good!

## **Get Ready..**

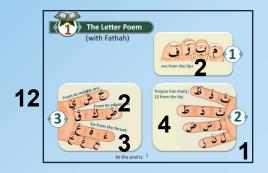
Get the Textbook, Workbook, (pdf) from this link:

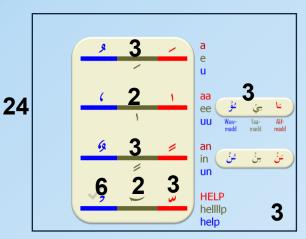
http://understandquran.com/courses/read-quran.html

- Switch off that mobile and chat windows.
- Open the workbook, and go to today's lesson and be ready to write.

#### **To read Al-Quran, you Need To Know 3 Things:**











#### The Signs Rhyme

Fathah Kasrah Dhammah

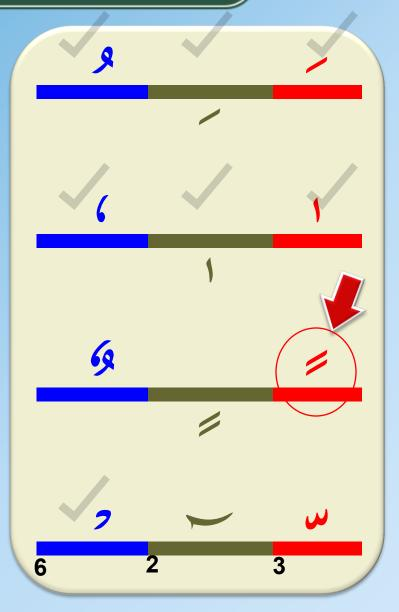
磁

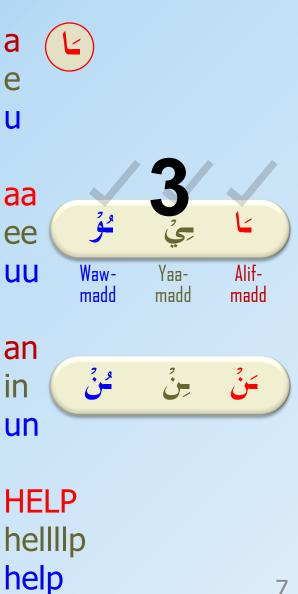
2 Standing Fathah Standing Kasrah Inverted Dhammah

3

Double Fathah Double Kasrah Double hammah

> Shaddah Madd Sukoon





Lets take the children's version of the story of

# Hidden Noon-with-Sakin in Double Fathah

Idea: Sr. Sana Dossul







طیرَ Let us take طیر with Fathah. طیر It can be طیرٌ، طیرًا، طیرُ It can be

#### Once upon a time, the letters went for a picnic.



#### The word طير started coming down towards them



#### flying طير Noon-Sakin was very excited to see the

و ب

2

ئس بج



#### came down طير As the

ئس ج



#### Noon-with-Sukoon also got near.

ٹس بج

2

#### wanted to join it طير When the طير landed

ئس بج So, it changed it shape slowly...

ۍ ج

#### Slowwwwly...

ي ج





ۍ ج

And it sat above the Fathah! Did you see that? The second fathah is nothing but noon-with-Sukoon. It became طيرًا

> ۍ خ

#### اطیرً Alif loved the Double Fathah on

ئ*س* ج

#### It came closer to the double-Fathah

ش ج

#### And joined them!

ئس بج

#### The طيرًا then flew back in the sky!

ئ*ش* ج

#### flying there? طيرًا Do you see the

ئس ج


2

#### Here it is: اطيرًا


۲ ؤ ف ش ب



#### What did you learn?



Because the second Fathah is nothing but the Noon-with-Sukooon The same is true for:



#### **Double Fathah**



Whenever you see double Fathah, make sure you see the noon-with-Sukoon inside it.

#### **Double Fathah**



# 2 Signs 2 Sounds











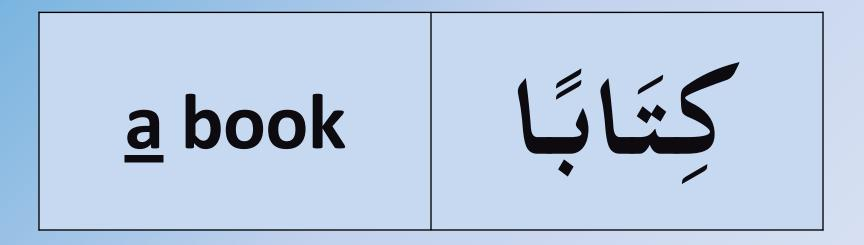
# **Double Fathah is Tanween**

- By adding another Fathah, actually we added a ن there!
- Noon-izing or Noon-ation is called "Tanween" in Arabic.
- These occur only on the last letter of a word.



Tanween: Double Fathah, Double Kasrah & Double Dhammah

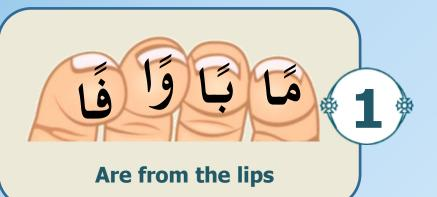


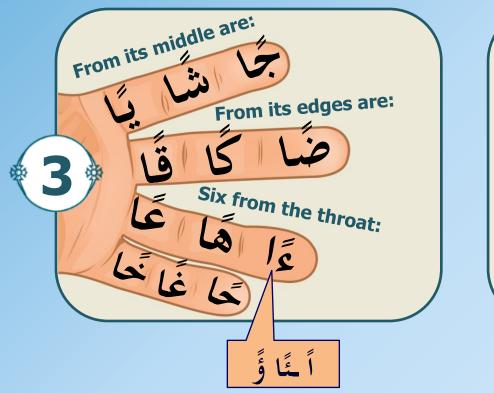


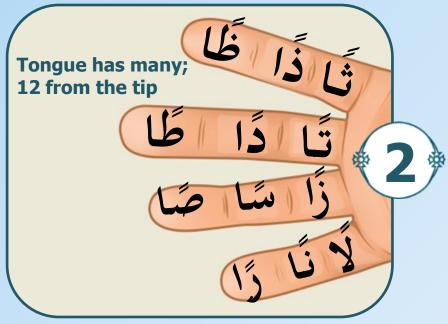
Just add extra Fathah in the word itself. No need of space! You can have كتابٌ or كتابٌ too. There are other uses of Tanween too!

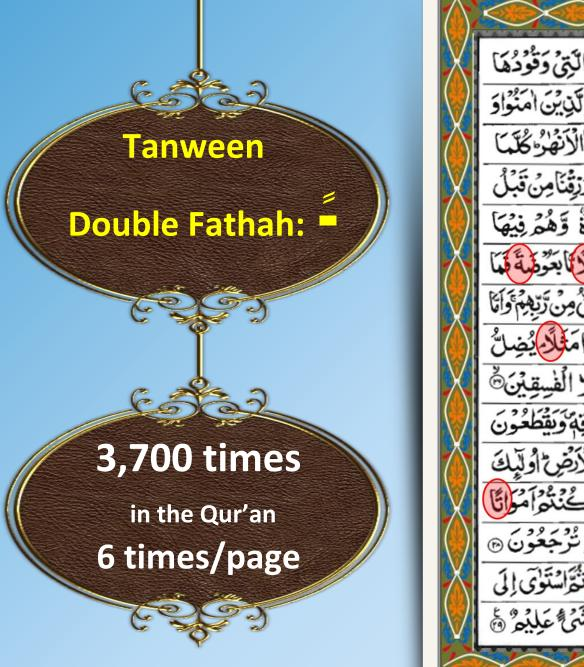


With Tanween: Double fathah (-)














Let us try to read those words that occur most frequently in the Qur'an! Try to read with me or at least repeat after me!





















2 Signs ()) 2 Sounds





abundantly

- 1. Repeat after me.
- 2. Read with me.











# \* 55+



Many, plenty

















- 1. Repeat after me.
- 2. Read with me.





















\*\*







2 Signs ()) 2 Sounds



- 1. Repeat after me.
- 2. Read with me.





## Three Cases where Alif is not there after Double-Fathah

# After Hamzah With & in the end After % (the rounded taa)

(تاء مفتوحة) open taa : (تاء مربوطة) bound taa : ة







2 Signs 🧃) 2 Sounds







2 Signs 🧃) 2 Sounds







2 Signs 🧃) 2 Sounds



- 1. Repeat after me.
- 2. Read with me.





## Three Cases where Alif is not there after Double-Fathah

## After Hamzah With ن in the end After š (the rounded taa)



























protector

- 1. Repeat after me.
- 2. Read with me.





## Three Cases where Alif is not there after Double-Fathah

# After Hamzah With 𝔅 in the end After ⁵ (the rounded taa)

























- 1. Repeat after me.
- 2. Read with me.







"The one who taught by the pen"

# Lets write Most Common Words from the Qur'an!



















# Let's play a game!



























## **Spoken Arabic**

#### Selections are such that they occur most in the Qur'an!

29

## **His Rabb**

## **Their Rabb**



# Your Rabb Your Rabb



80.000	Alhamdulillah	80.000
70.000		70.000
60.000		60.000
50.000		50.000
40.000	By now, you know how to <b>RECITE</b> the words that	40.000
30.000	occur approx. 21800	30.000
20.000		20.000
10.000	By now, you know the	10.000
5.000	MEANINGS of words that occur approx. 18100	5.000
0		0

## **Be an expert!**

- Watch this again and again or
- Practice with the RQ Flashbook.

http://understandquran.com/courses/read-quran.html



### Acknowledgments

- > To the Ever-Merciful Allah who gave me Tawfeeq to serve His Book.
- > To my parents for their prayers.
- My wife and children who have been extremely patient because many things were prepared at the cost of family time!
- > Br. Abdul Kader Fazlani, Br. Khaja Ahsan and his family for help in different ways.
- Br. Mohsin Siddiqui, Sr. Sana Dossul, Qari Imran Khan for ideas on teaching and other aspects.
- Br. Tariq Aziz, Br. Qurram Qureshi, and Br. Mujtaba Shareef for statistical analysis and programming support.
- Br. Ahmed Shawky for his excellent graphics designs in addition to those by Sr. Shabana Parveen & Acewebdesigns.
- > Br. Aamir Irshad and Br. Abdul Quddus Umri for their help in preparation.
- Dr. Abdul Basit Siddiqui, Br. Arshad Iqbal Malik, Br. Arjan Ali, Br. Syed Anisul Hasan, and Sr. Jamila Qavi for their help in translation.
- Br. Daleeluddin Khan, Br. Nawaz Ilyas, Br. Ejaz, Br. Zubair, Br. Farhan, and many others in recording and editing works.
- Br. Maqsood Umri, Br. Osman Umri, Sr. Massarrat Bharucha and so many others for their feedback, support, and prayers.
- May Allah reward them all and accept it from all of us.