The next slide is at B-sound of

• • •

Bismillah



Read Al-Quran The Easy Way

By

Dr. Abdulazeez Abdulraheem

www.understandquran.com

info@understandquran.com



Lesson-15 Kasrah

Relax & Smile!

Take a deep breath



You are the best! Why? The Prophet pbuh said so!
You learn best and remember more when you feel good!

Get Ready...

Get the Textbook, Workbook, (pdf) from this link:

http://understandquran.com/courses/read-quran.html

- Switch off that mobile and chat windows.
- Open the workbook, and go to today's lesson and be ready to write.

We have learnt Fathah



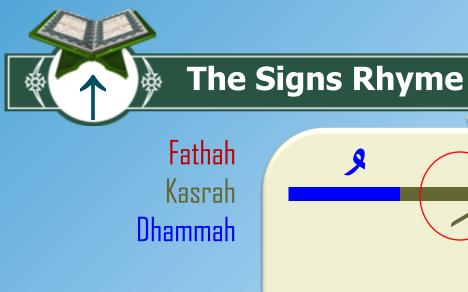
If we put the stroke below, it becomes kasrah



Above is fathah; Below is Kasrah

- We will the letters with Kasrah as Kasrahletters.
- Kasrah is called as Zair by some.
- It gives 'e' sound!

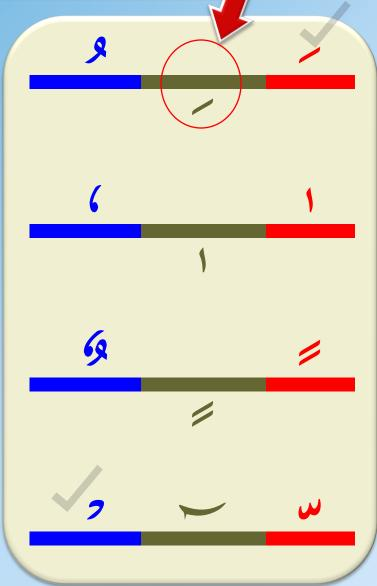




Standing Fathah Standing Kasrah **Inverted Dhammah**

> Double Fathah Double Kasrah Double hammah

> > Shaddah Madd Sukoon



a e u

aa

ee uu Waw-

madd

جي

Yaamadd

Alifmadd

4

an

in un <u>م</u>ن الله

HELP helllp help

How to spell it?

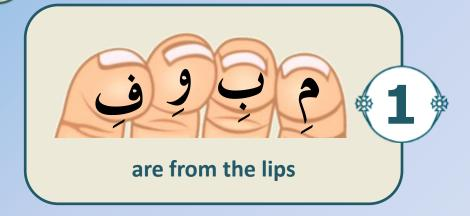


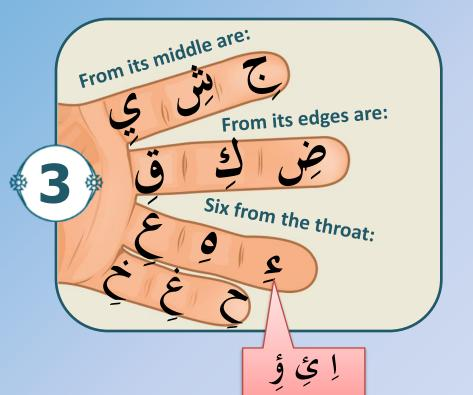
- Maa Kasrah me; baa Kasrah be; ...
- We don't need to spell for every case. Just look at the Kasrah and say it with e sound.

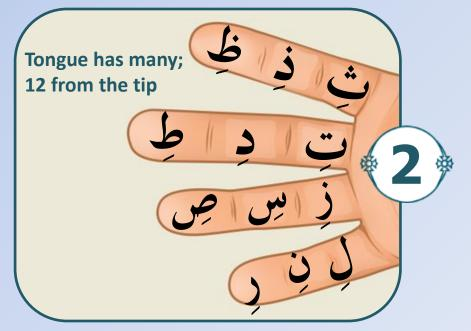


The Letter Poem

(with Kasrah)



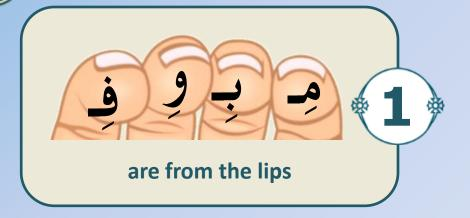


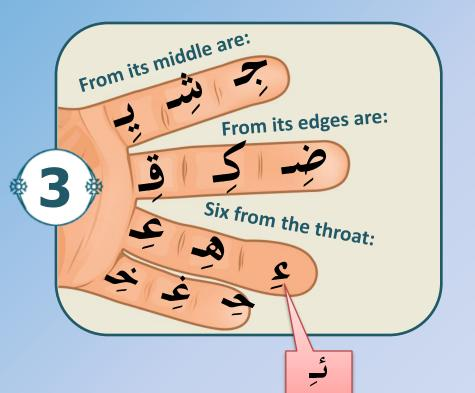


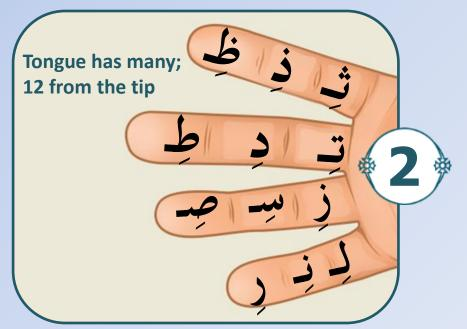


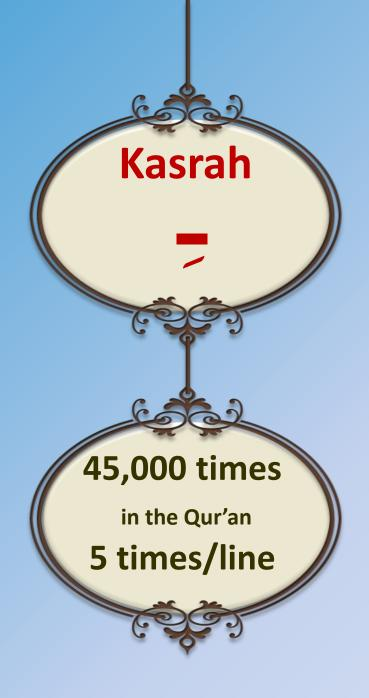
The Letter Poem

(with Kasrah)









بُنَ كُفُرُ واسوا أَءْعَلَهُ هُوءَ أَنْكُ رَتَّهُ مَا مُرْكُمُ بُنُكِ رَفَّ ايُؤُمِنُونَ۞خَتَمَ اللهُ عَلَىٰ قَالَ بِهِمْ وَعَلَىٰ سَ غِشَاوَةٌ وَلَهُمُ عَذَاتٌ عِظْيُونُ وَلِمُ مَنْ يَقُولُ الْمَنَّا بِإِللَّهِ وَبِالْيُؤْمِ الْأَخِرِ وَمَاهُمْ بِمُؤْمِنِينَ ﴿ يُغْدِ عُوْنَ اللَّهَ وَالَّذِينَ الْمَنُوَّا وْمَا يَغْدُ عُوْنَ إِلَّا أَنْفُسَهُمْ وَمَا يَنْنُعُرُونَ أَنِي قُلُو بِهِمْ مَرَضٌ فَزَادَهُمُ اللهُ مَرَضًا ع وَلَهُمُّعَذَابُ اَلِيُورُّهُ إِبِمَا كَانُوْا بَكُنِ بُوْنَ©وَ إِذَا قِيْلَ هُمُ لَا تُفْسِدُوا فِي الْأَرْضِ قَالُوْ آاِنَّمَانَكُونُ مُصُلِحُونَ ﴿ ﴿ إِنَّهُمُ هُمُ الْمُفْسِدُونَ وَلِكِنْ لَا يَشْعُرُونَ ﴿ وَإِذَا قِيْلَ لَهُ وَامِنُوا كُمَّا امِّنَ النَّاسُ قَالُوْآانُومُنُ كُمَّا امِّنَ لسُّفَهَا أَوْ اللَّا اللَّهُ مُهُمُ السُّفَهَا أَوُ وَلَكِنَ لَا يَعْلَمُونَ ﴿ إِذَالَقُواالَّذِينَ الْمَنُوا قَالُوْآالْمَنَّا ۗ وَإِذَا خَـكُوا إِلَّا نهُمْ قَالُوْآ إِنَّامَعُكُمْ إِنَّمَانَحُنْ مُسْتَهُزِءُونَ ۞ للهُ يَسْنَهُزِئُ بِهِمْ وَيَمُكُ هُمْ فِي طُغْيَانِهِمْ يَعْمَهُونَ ﴿


Let us Practice!

- We already know Fathah letters and Alifmadd.
- The words that we will read today will have fathah, alif-Madd, and kasrah.
- Stretch alif-Madd only!







Let us try to read those words that occur most frequently in the Qur'an! Try to read with me or at least repeat after me!











why






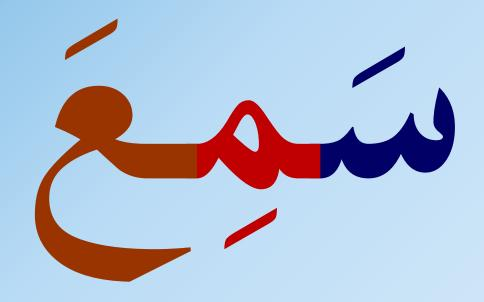
for you (fem.)

Let us Revise!

- 1. Repeat after me.
- 2. Read with me.








he heard





he worked





you find

Let us Revise!

- 1. Repeat after me.
- 2. Read with me.









in her






because of what







for what

Let us Revise!

- 1. Repeat after me.
- 2. Read with me.









when





and when





so when

Let us Revise!

- 1. Repeat after me.
- 2. Read with me.







slaves





path





garments

Let us Revise!

- 1. Repeat after me.
- 2. Read with me.





"The one who taught by the pen"

Lets write the Most Common Words from the Qur'an!





Lets write the Most Common Words

from the Qur'an!





in her





because of what









when



























Spoken Arabic

Selections are such that they occur most in the Qur'an!

How is he?
How are they?

كَيْفَ هُوَ؟ كَيْفَ هُمَ؟

اَلْحَمُدُ لِللهِ

How are you?

How are you all?

كَيْفَ أَنْتُ؟ كَيْفَ أَنْتُمْ؟

How I am?

How are we?

كَيْفَ انَا؟ كَيْفَ نَحْنُ؟ 80.000

70.000

60,000

50.000

40.000

30.000

20.000

10.000

5.000

Alhamdulillah



By now, you know how to **RECITE** the words that occur approx. 7800

By now, you know the **MEANINGS** of words that occur approx. 4800

80.000

70.000

60,000

50.000

40.000

30.000

20.000

10.000

5.000

0

Be an expert!

- Watch this again and again or
- Practice with the RQ Flashbook.

http://understandguran.com/courses/read-guran.html

That's it for now.

See you in the next lesson.

رَبِّ زِدْنِيَ عِلْمًا ،Keep praying



Acknowledgments

- To the Ever-Merciful Allah who gave me Tawfeeq to serve His Book.
- To my parents for their prayers.
- My wife and children who have been extremely patient because many things were prepared at the cost of family time!
- Br. Abdul Kader Fazlani, Br. Khaja Ahsan and his family for help in different ways.
- Br. Mohsin Siddiqui, Sr. Sana Dossul, Qari Imran Khan for ideas on teaching and other aspects.
- Br. Tariq Aziz, Br. Qurram Qureshi, and Br. Mujtaba Shareef for statistical analysis and programming support.
- Br. Ahmed Shawky for his excellent graphics designs in addition to those by Sr. Shabana Parveen & Acewebdesigns.
- Br. Aamir Irshad and Br. Abdul Quddus Umri for their help in preparation.
- Dr. Abdul Basit Siddiqui, Br. Arshad Iqbal Malik, Br. Arjan Ali, Br. Syed Anisul Hasan, and Sr. Jamila Qavi for their help in translation.
- Br. Daleeluddin Khan, Br. Nawaz Ilyas, Br. Ejaz, Br. Zubair, Br. Farhan, and many others in recording and editing works.
- Br. Maqsood Umri, Br. Osman Umri, Sr. Massarrat Bharucha and so many others for their feedback, support, and prayers.
- May Allah reward them all and accept it from all of us.