The next slide is at B-sound of

• • •

Bismillah



Read Al-Quran The Easy Way

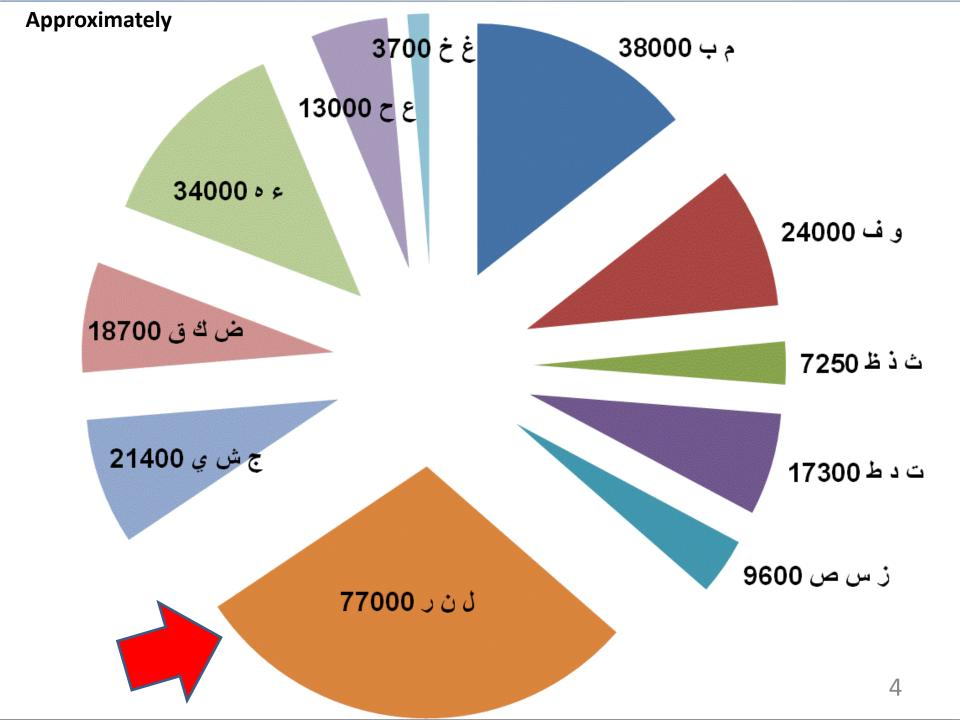
By

Dr. Abdulazeez Abdulraheem

www.understandquran.com

info@understandquran.com





Relax & Smile!

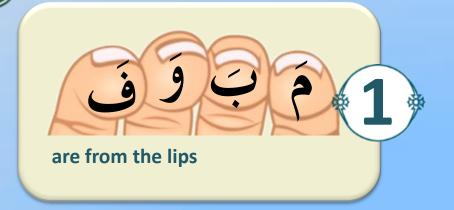
Take a deep breath

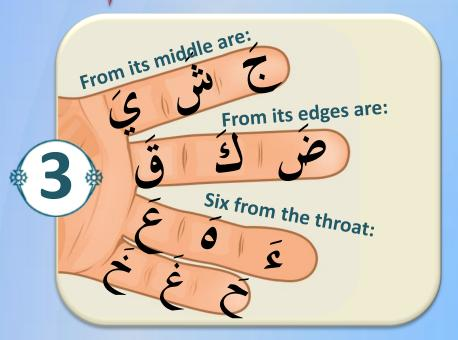


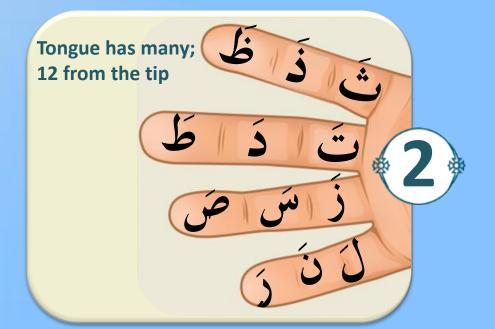
You are the best! Why? The Prophet pbuh said so!
You learn best and remember more when you feel good!



With action please!
(to remember attributes)







At the end is:

Shape of Letter し



Shape of Letter し



Laam Loves the Light.

Its shape is similar to the light fixture with a lamp

Shape of Letter **じ**



Touch the tip of the tongue to the upper gums near the roots of the teeth.



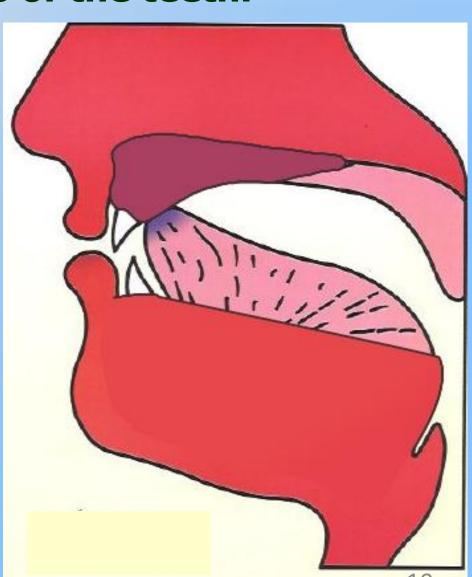
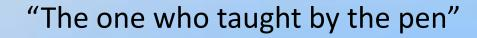


Image is from the book of Sheik Ayman Suwaid






Strokes for Arabic Letters









Short Form

1. Identify the face!

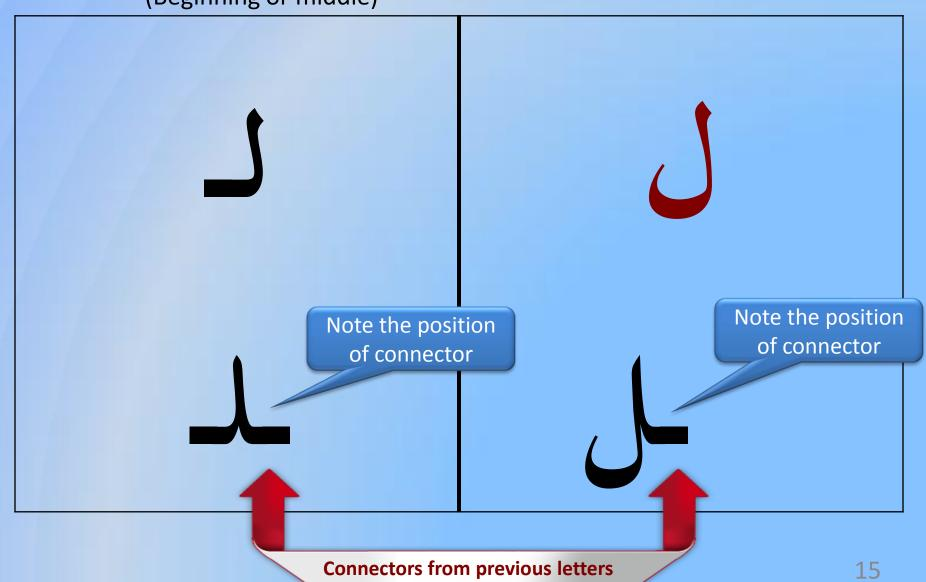




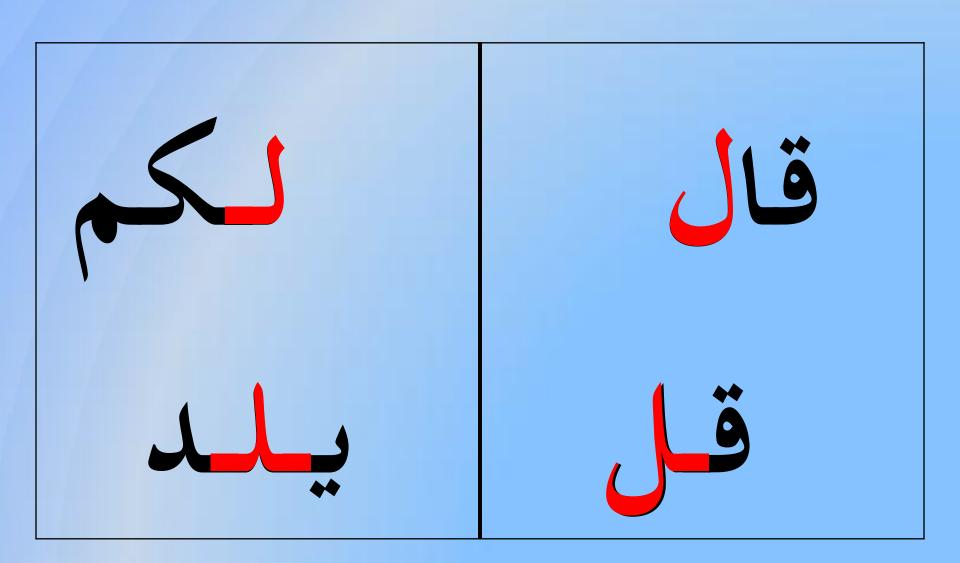
Short Form (Beginning or middle)



Short Form (Beginning or middle)

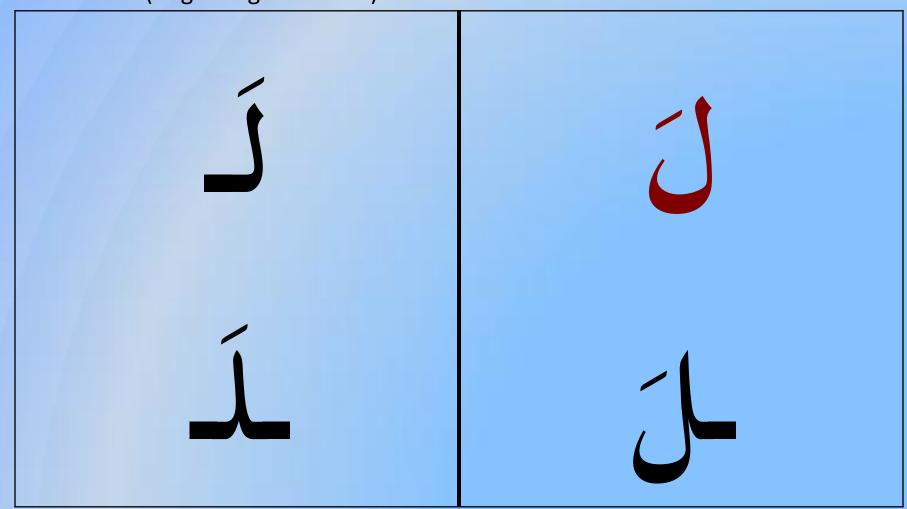


Examples



With Fathah

Short Form (Beginning or middle)





1000's of Qur'anic words start with...

For; indeed



Second Letter



Shape of Letter じ





Shape of Letter じ



Touch the tip of the tongue to the upper gums a little above the roots of the teeth.



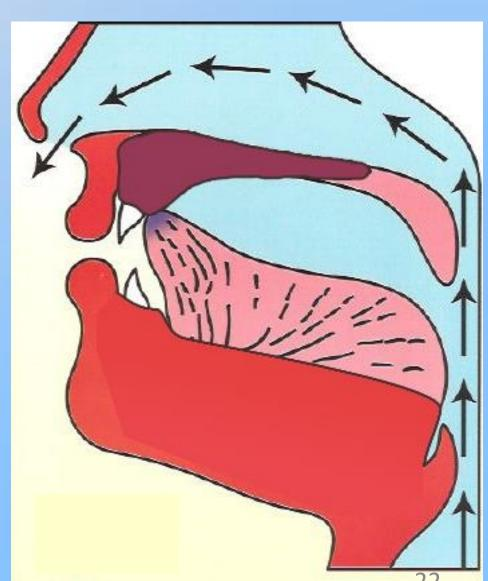



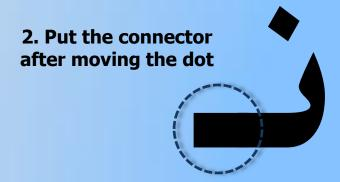
Image is from the book of Sheik Ayman Suwaid






Short Form

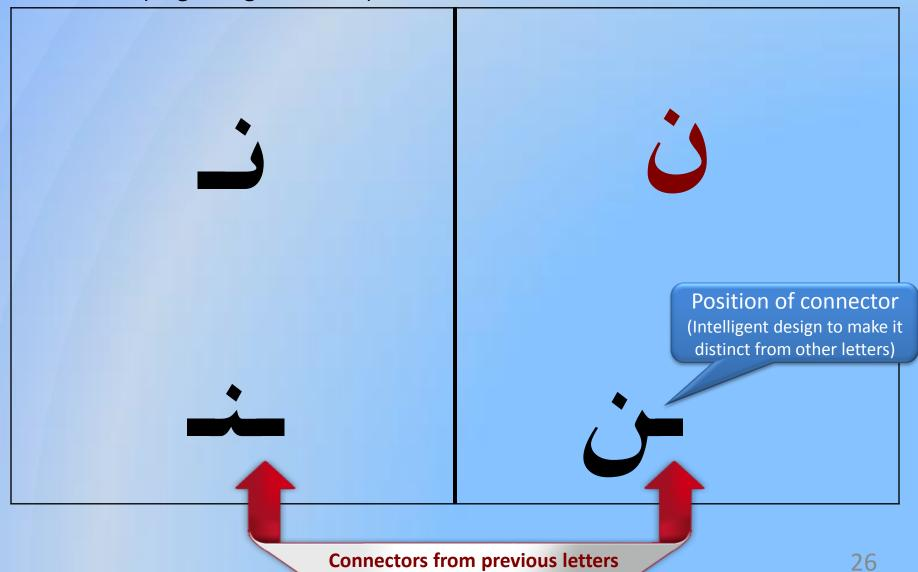




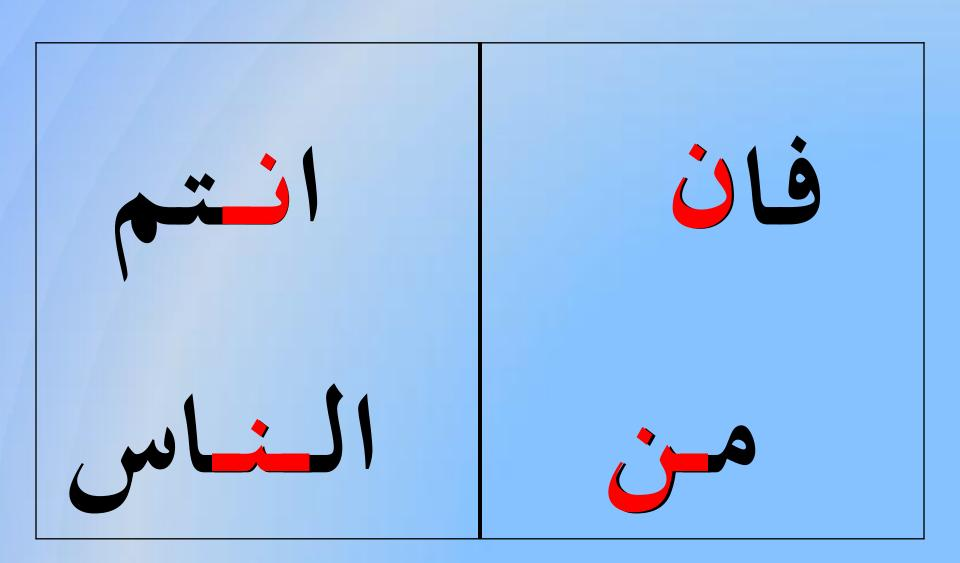
Short Form (Beginning or middle)



Short Form (Beginning or middle)

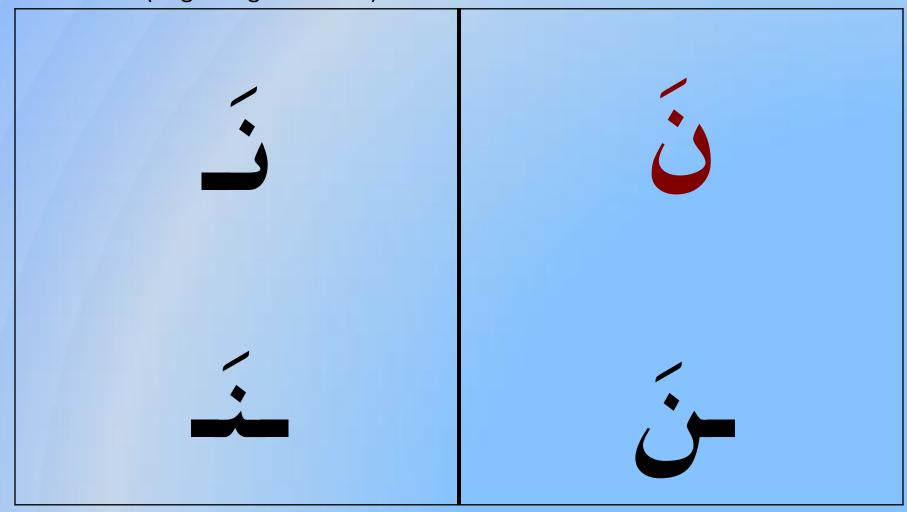


Examples



With Fathah

Short Form (Beginning or middle)



Third Letter



Rhino carries a Raa on its head!



Rhino carries a Raa on its head!



Shape of Letter)



Touch the tip of the tongue to the upper gums above the roots of the teeth.



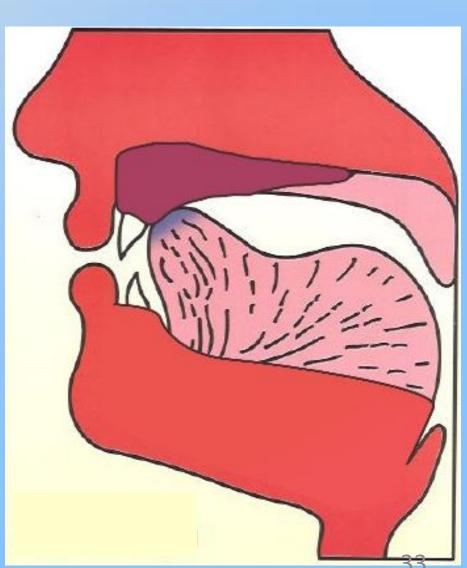


Image is from the book of Sheik Ayman Suwaid

Therefore, it has no short form. It has full form only.


Thin letter → No connector after it.







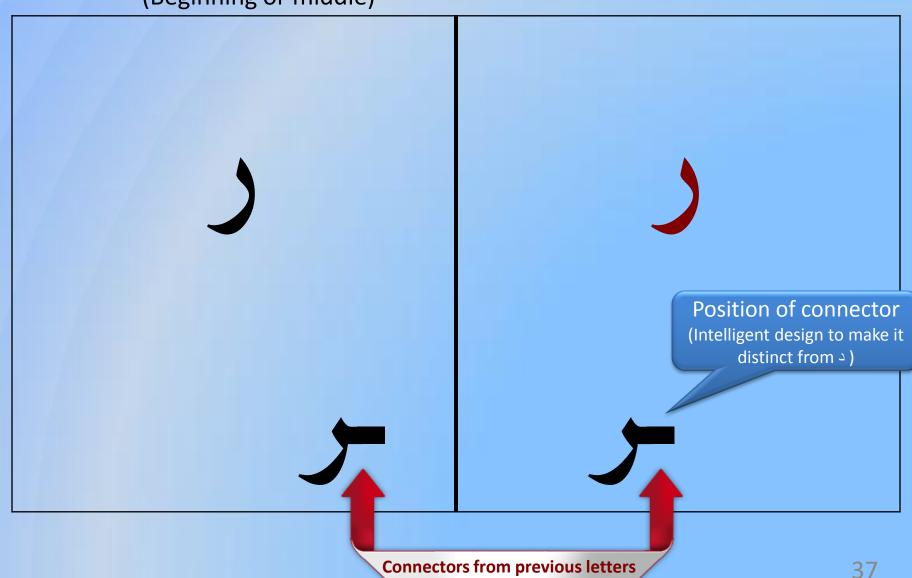
Short Form (Beginning or middle)



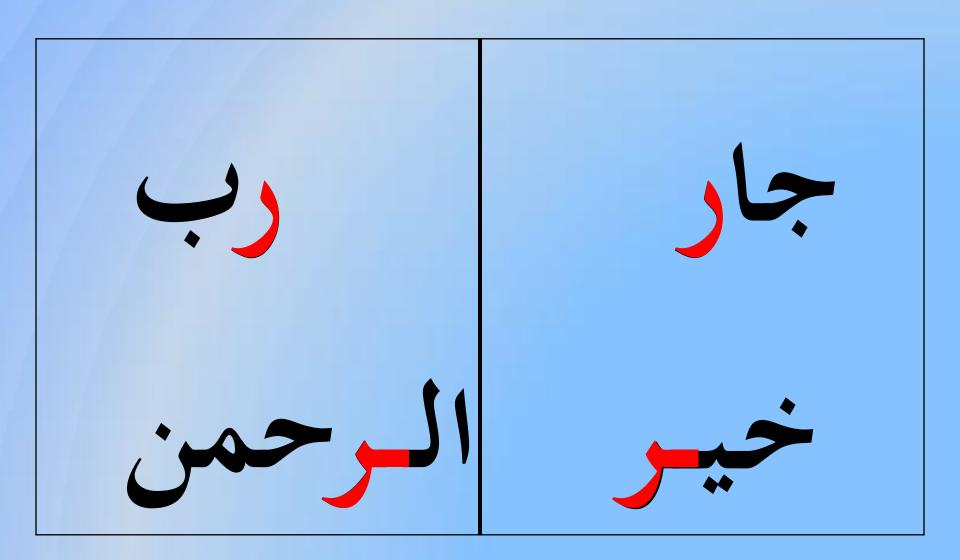


Short Form (Beginning or middle)

Full Form



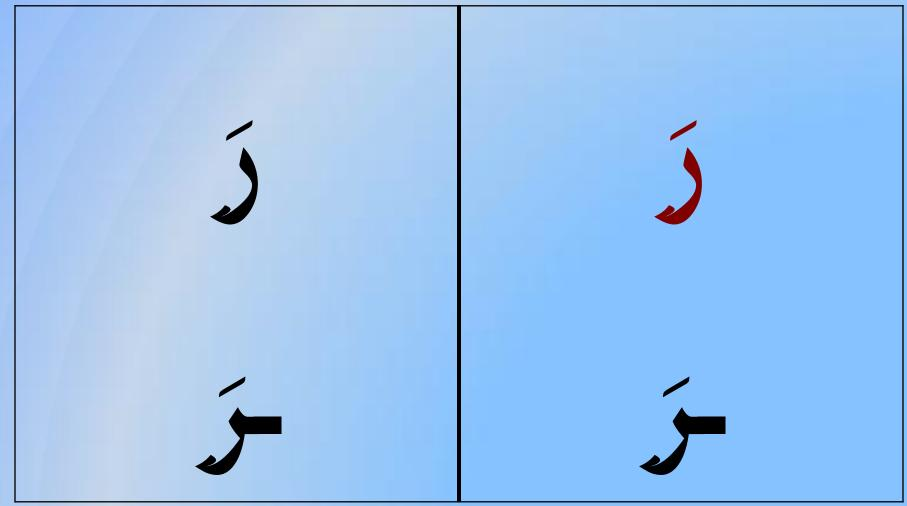
Examples



With Fathah


Short Form (Beginning or middle)


Full Form



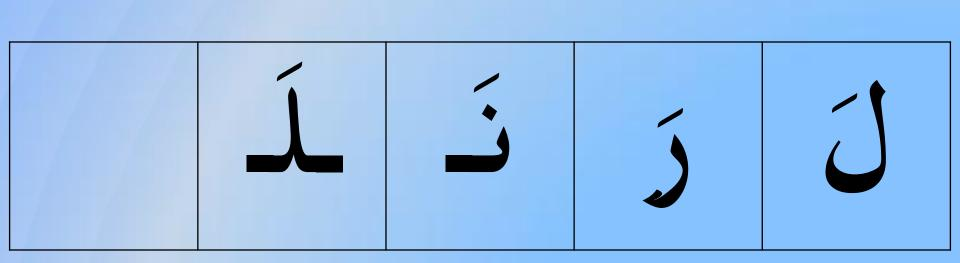


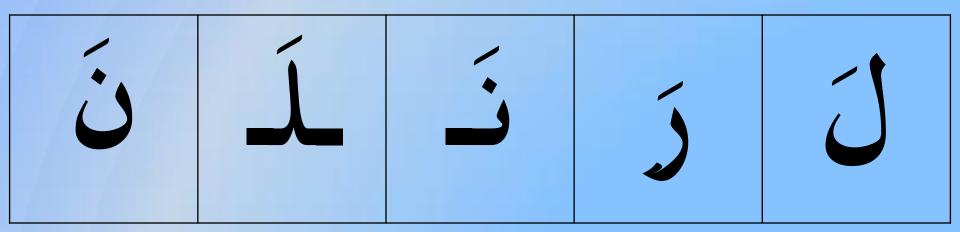
Lets practice reading the new letters...








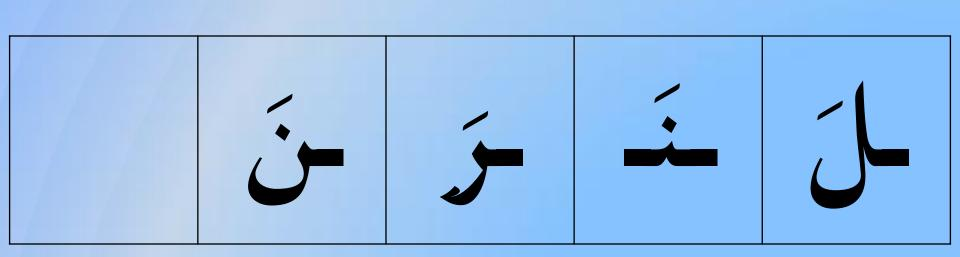


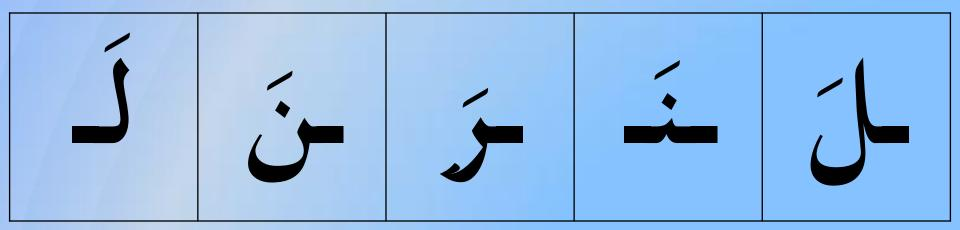












Don't Mix the letters!

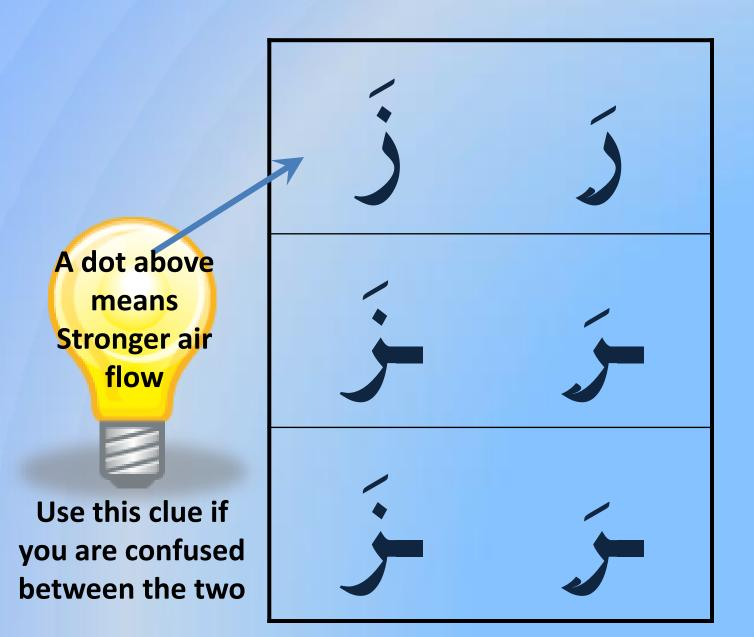
Each one has a unique sound or appearance

Sound




Appearance




















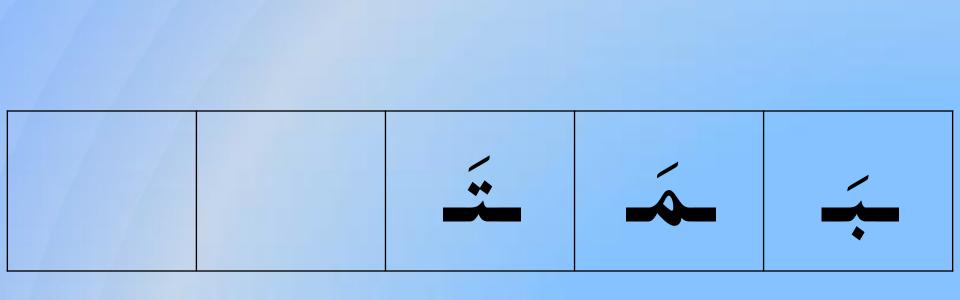
Same or Different	5	3	5
			1
	5		56

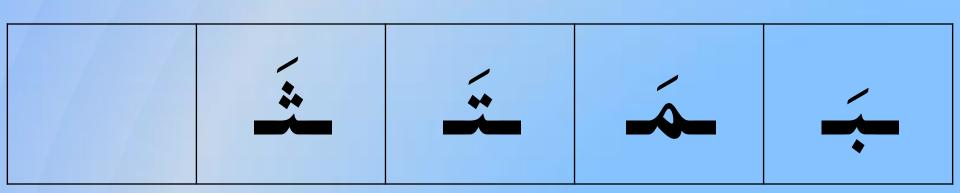



Lets revise what we learnt in previous lessons






























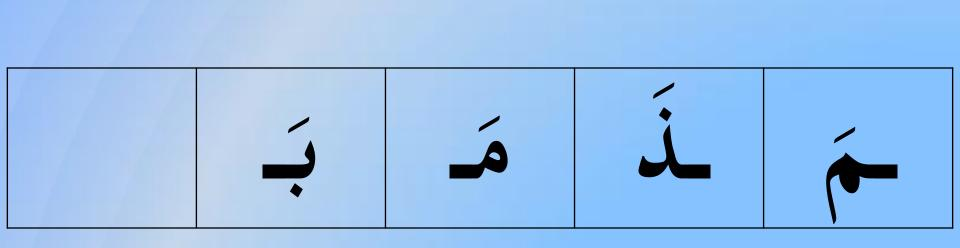

















Let's Play a Game!


I will show you different words.

You will identify the letter that I want.



































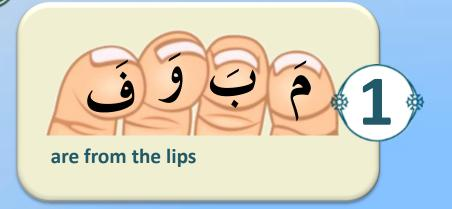









With action please!
(to remember attributes)







At the end is:

Spoken Arabic

Selections are such that they occur most in the Qur'an!

He is a Muslim

They are Muslims

هُوَ مُسَلِم هُمُ مُسَلِمُون هُمُ مُسَلِمُون

You are a Muslim

You are Muslims

أنْت مُسلِم أنْتُم مُسلِمُون

I am a Muslim

We are Muslims

أنا مُسلِم نَحْنُ مُسلِمُون مُسَلِمُونَ

مُسَلِمُ

مُؤُمِنُونَ

مؤمن

كَافِرُونَ

كافر

هو

أُنْتُ وَ الْمُوالِمُ الْمُولِمُ الْمُوالِمُ الْمُوالِمُ الْمُوالِمُ الْمُوالِمُ الْمُوالِ

أنا

Read it, repeat it, practice it, and use it wherever possible!

That's it for now.
See you in the next lesson.

رَبِّ زِدْنِيَ عِلْمًا ،Keep praying

وَالسَّلامُ عَلَيْكُمْ وَالسَّلامُ عَلَيْكُمْ وَرَحُمَةُ اللهِ وَبَرَكَاتُهُ وَرَكَاتُهُ

Acknowledgments

- To the Ever-Merciful Allah who gave me Tawfeeq to serve His Book.
- To my parents for their prayers.
- My wife and children who have been extremely patient because many things were prepared at the cost of family time!
- > Br. Abdul Kader Fazlani, Br. Khaja Ahsan and his family for help in different ways.
- > Br. Mohsin Siddiqui, Sr. Sana Dossul, Qari Imran Khan for ideas on teaching and other aspects.
- ➤ Br. Tariq Aziz, Br. Qurram Qureshi, and Br. Mujtaba Shareef for statistical analysis and programming support.
- ➤ Br. Ahmed Shawky for his excellent graphics designs in addition to those by Sr. Shabana Parveen & Acewebdesigns.
- > Br. Aamir Irshad and Br. Abdul Quddus Umri for their help in preparation.
- Dr. Abdul Basit Siddiqui, Br. Arshad Iqbal Malik, Br. Arjan Ali, Br. Syed Anisul Hasan, and Sr. Jamila Qavi for their help in translation.
- Br. Daleeluddin Khan, Br. Nawaz Ilyas, Br. Ejaz, Br. Zubair, Br. Farhan, and many others in recording and editing works.
- Br. Maqsood Umri, Br. Osman Umri, Sr. Massarrat Bharucha and so many others for their feedback, support, and prayers.
- May Allah reward them all and accept it from all of us.